

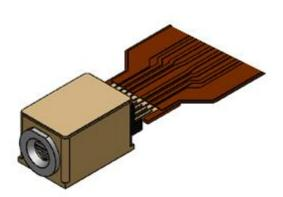
830nm Mercury™ Series High-Power Single-Frequency Laser Module PH830DBRXXXTS

Technology

- DBR Single-Frequency Laser Chip
- AlGaAs QW Active Layer

Features

- Robust, monolithic die design
- Pulsed operation for spectral stability at short pulse lengths
- Package contains TEC cooling with precise thermistor control
- High Slope Efficiency
- Hermetic package for high reliability





Description

The 830nm Mercury™ series of high-power edge-emitting lasers are based on Photodigm's advanced single-frequency laser technology. It provides a diffraction limited, single lateral and longitudinal mode beam in a compact hermetic package. Facets are passivated for high-power reliability. Applications include mobile spectroscopy instrumentation where durability and reliability are essential.

Absolute Maximum Ratings

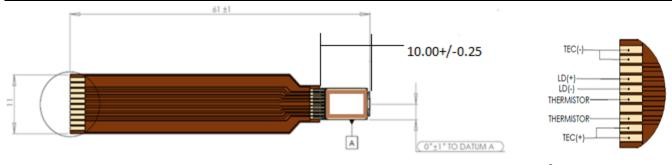
Parameter	Symbol	Unit	Min	Max
Storage Temperature	T _{STG}	ç	0	80
Operating Temperature	T_OP	ပ္	5.0	70
CW Laser Forward Current, T=25°C	I _F	mA	-	**
Laser Reverse Voltage	V_R	V	-	0.0
TEC Current	I _{TEC}	Α	-1.1	1.1
TEC Voltage	V_{TEC}	٧	-3.0	3.0
Thermistor Current	I _{THRM}	mΑ	-	1.0
Thermistor Voltage	V_{THRM}	V	-	10

^{**}Do not exceed drive current or operating power of supplied LIV



CW Characteristics at T_C = 25°C unless otherwise specified

Parameter	Symbol	Unit	Min	Тур	Max	
Center Wavelength @ 150mA	λ_{c}	nm	829	830	831	
Optical Output Power	Po	mW	See Power Options Call-out			
Slope Efficiency	$\eta_{\sf d}$	W/A	0.75	0.85	-	
Threshold Current	I_{th}	mA	70	90	130	
Laser Series Resistance	Rs	Ω	-	2.0	2.5	
Laser Forward Voltage @ 150mA	V_{F}	V	-	2.0	2.5	
Thermistor Resistance @ 25°C	R⊤	ΚΩ	-	10	-	
Laser Line Width	ΔV	MHz	-	1	-	
Beam Divergence @ FWHM	θιι Χ θ⊥	0	-	6 X 28	8 X 32	
Side Mode Suppression Ratio	SMSR	dB	-30	-	-	
Laser Polarization				TE		
Mode Structure			Fundamental Mode			

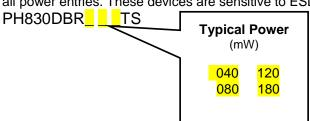


Dimensions in mm

- 1. Hermeticity: $< 5X10^{-8}$ ATM_(He)cc/sec
- 2. Window: Sapphire coated with AR both sides, 700nm-1100nm >90% transmission
- 3. LD facet to outer surface of window holder is 1.3mm typical
- 4. LD is centered to package (not window)
- 5. Package base is W85CU15
- 6. Final finish: 60μ" of Au over 100μ" Ni
- 7. Module is supplied with 2" flex interconnect (FPC). FPC will interface to Molex connector PN522071060. Custom FPC is optional.

How To Order

Part number example: PH830DBR080TS. Assign optical power from those available. Use a three-digit format for all power entries. These devices are sensitive to ESD.







Photodigm, Inc. reserves the right to make changes in design, specifications and other information at any time, and without prior notice. The information contained within the product bulletin is believed to be accurate. However, no responsibility is assumed for possible inaccuracy or omission.