



Pressure Switches 油電壓力開關





Patented /專利201496



TWOWAY HYDRAULICS



- ●壓力直讀式,24VDC電晶體感應開關 Direct Pressure Read-out, 24 VDC Transistor Sensing Switch Pressure Switch
- ●接管孔口: 1/4" PT(PF,NPT)内牙 Threaded type: 1/4" PT (PF,NPT).
- ●詳細内容請參閱頁數 1 For details see page 1





- ●一般型,24VDC電晶體感應開關
 General Type, 24 VDC Transistor Sensing Pressure Switch
- ●接管孔□: 1/4" PT (PF,NPT)内牙 Threaded type: 1/4" PT(PF,NPT).
- ●詳細内容請參閱頁數 2 For details see page 2





- ●貼壁壓力直讀式,24VDC電晶體感應開關
 Direct Pressure Read-out, subplate,24 VDC Transistor Sensing
 Pressure Switch
- ●貼壁型安裝
 Subplate mounting type
- ●詳細内容請參閱頁數 3 For details see page 3





- ●導壓回油式 Drain type.
- ●貼壁型安裝,上下補壓壓差小 Subplate mounting Precision switching long mechanical life
- ●詳細内容請參閱頁數 4 For details see page 4





- ●一般隔膜式 General Diaphragm Type
- ●油水氣體多用途 Applicable for oil, water and air
- ●詳細内容請參閱頁數 5 For details see page 5





- ●壓力直讀式,標準型 Direct Pressure Read-out, Screw-in type
- ●油路承製閥孔,直接插入安裝
 Custom manifold designed for direct mount for direct integration
- ●詳細内容請參閱頁數 6 For details see page 6



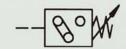


- ●壓力直讀式,標準型 Direct Pressure read-out, Heavy-duty microswitch
- ●依安裝需求,可當配管式或貼壁式用 Suitable for threaded type or subplate mounting
- ●詳細内容請參閱頁數 7 For details see page 7





油電壓力開關系列 Pressure Switch Series





●壓力直讀式,面板固定型 Direct Pressure read-out, Panel mounting type

●接管孔□: 1/4" PT(PF,NPT)内牙 Threaded type: 1/4" PT (PF,NPT)

●詳細内容請參閱頁數 8 For details see page 8





●壓力直讀式,標準型 Direct Pressure Read-out, Standard type

●接管孔□: 1/4" PT (PF,NPT)内牙 Threaded type: 1/4" PT (PF,NPT)

●詳細内容請參閱頁數 9 For details see page 9





●一般型 General Type

●接管孔□: 1/4" PT (PF,NPT)内牙 Threaded type: 1/4" PT (PF,NPT)

●詳細内容請參閱頁數 10 For details see page 10





●一般型疊加式 Sandwich Type

●配合ISO-03, ISO-05 (CETOP 3,5)電磁閥 Operated with ISO-03, ISO-05 (CETOP 3,5) Solenoid Valves

●詳細内容請參閱頁數 11 For details see page 11





●壓力直讀式,疊加式 Direct Pressure Read-out, Sandwich Type

●配合ISO-03, ISO-05 (CETOP 3,5)電磁閥 Operated with ISO-03, ISO-05 (CETOP 3,5) Solenoid Valves

●詳細内容請參閱頁數 12 For details see page 12





●一般式 General type

●詳細内容請參閱頁數 13 For details see page 13


TC



●詳細内容請參閱頁數 14 For details see page 14



Differential Pressure Indicator



無接點NPN電晶體感應式開關 NPN Transister Type Pressure Switches

Model: PSA, PSB, PSL

OUT 負載<100mA LOAD

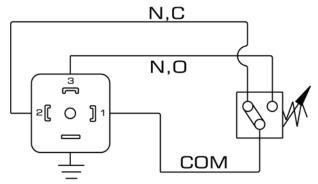
DC24V Series: PSA, PSB, PSL

最高負載/LOAD: 24VDC<100mA

電氣壽命/Electrical Life: 80,000,000次

油電符號 Graphic Symbol

Model: DNA, DNB, DNF, DNL
DNP, DNM, DMB.DNC



NC: clamp 1-2 NO: clamp1-3

微動開關容量 Transister Capacity

Series: PYC

負載: 15A,125,250,480VAC LOAD: 1/2A,125VDC, 1/4A,250VDC

壽命/Lifetime: 200,000次

Series: DNL

負載: 10A-125,250VAC

LOAD: 0.3A,125VDC, 0.15A,250VDC

壽命/Lifetime: 200,000次

Series: DNA,DNB,DNC,DNF DNL,DNP,DNM,DMB,TC

22B負載: 3A-125,250VAC

LOAD: 2A,30VDC, 0.15A,125VDC 壽命/Lifetime: 100,000次 06i:24-250V(DC/AC)<0.6A

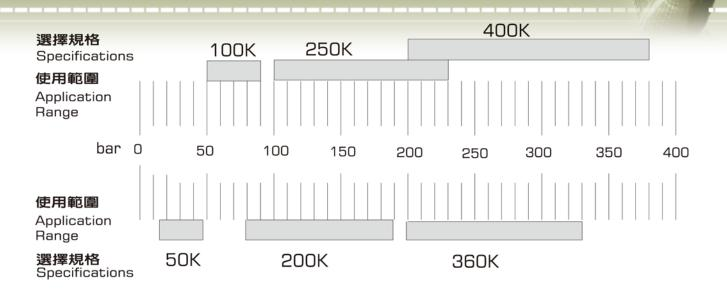


壓力範圍 PRESSURE RANGE

型式	02K	ОВК	20K	зок	40K	50K	70K	100K	150K	200K	210K	250K	280K	360K	400K
Model PSA															
PSB															
PSL															
DNA															
DNB															
DNC															
DNF															
DNP															
DNM															
DMB															
PYC															
TC															

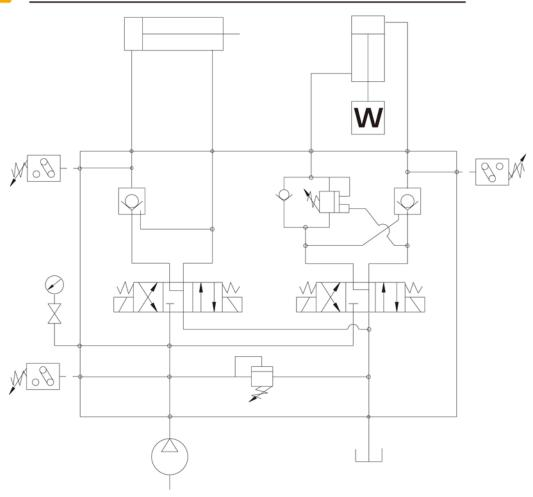








壓力開關安裝使用參考圖(僅供參考) PRESSURE SWITCH APPLICATION CIRCUIT (For reference only)

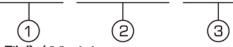






選購型號 / Ordering Code

PSA-100K-21B



●型式 / Model

壓力直讀式,24VDC電晶體感應開關 Direct Pressure Read-out, 24VDC Transistor Sensing Pressure Switch

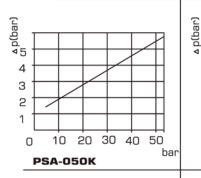
② 壓力範圍 / Pressure Adj. Range

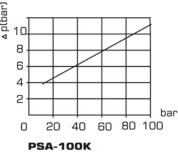
型式 Model	壓力調整範圍 bar Press Adj. Range bar	最高耐壓 bar Surge Pres. bar		重量 _{kg} Weight PSA
050K	6~50	200	25	0.8
100K	15~100	300	45	0.8
200K	30~200	300	100	0.8
280K	40~280	350	110	0.8
400K	50~400	450	180	0.8

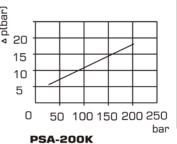
③ 設計資料 / Design Number

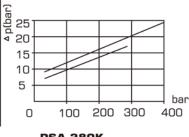


性能圖 / Performance Curves





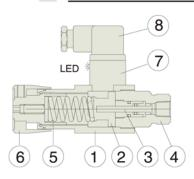




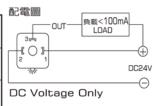
PSA-280K PSA-400K

B 設計資料 / Design Number





1	本體(鋁合金6061) Housing (Aluminum 6061)	5	彈簧 Spring
2	開關感應座 Switch Sensing Block	6	壓力調整鈕 Pressure Adj. knob
3	伺服柱塞 Servo-Piston	7	感應開關 Proximity Sensor
4	接管孔口(1/4" PT) Connection Port (1/4" PT)	8	電氣接頭 Electrical connection

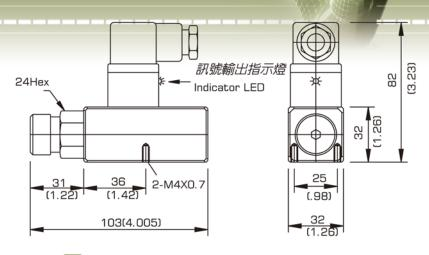




無接點式 油電壓力開關 NPN Pressure Switches

尺寸圖 / Dimension mm(inche

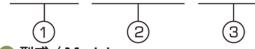






選購型號 / Ordering Code

PSB-250K-21B



■型式 / Model

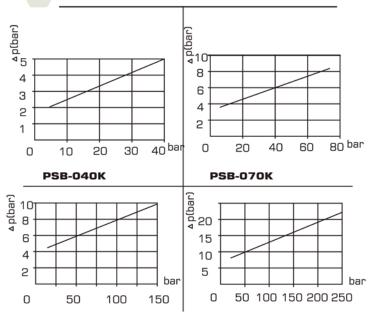
一般型,24VDC電晶體感應開關 General Type, 24VDC Transistor Sensing Pressure Switch

② 壓力範圍 / Pressure Adj. Range

型式	壓力調整範圍bar	最高耐壓 bar	測定壓力 bar	重量 _{kg}
Model	Press Adj. Range bar	Surge Pres. bar	Set Pres. bar	Weight PSB
040K	6~40	150	20	0.6
070K	10~70	150	30	0.6
150K	20~150	250	70	0.6
250K	40~250	250	100	0.6

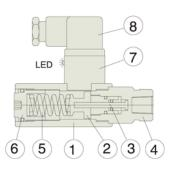
③ 設計資料 ∕ Design Number

性能圖 / Performance Curves

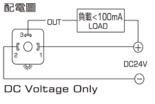


PSB-150K

PSB-250K

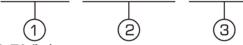


1	本體(鋁合金6061) Housing (Aluminum 6061)	5	彈簧 Spring
2	開關感應座 Switch Sensing Block	6	壓力調整鈕 Pressure Adj. knob
3	伺服柱塞 Servo-Piston	7	感應開關 Proximity Sensor
4	接管孔口(1/4" PT) Connection Port (1/4" PT)	8	電氣接頭 Electrical connection





PSL-100K-21B



個型式 / Model

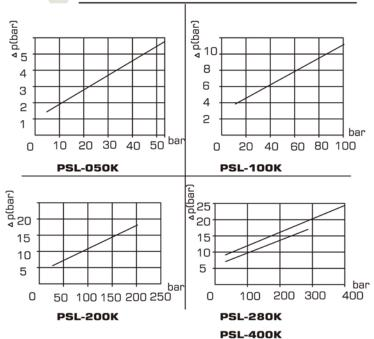
貼壁壓力直讀式,24VDC電晶體感應開關 Direct Pressure Read-out, Subplate, 24 VDC

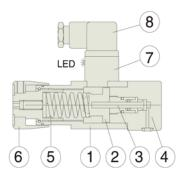
Transistor Sensing Pressure Switch

② 壓力範圍 / Pressure Adj. Range

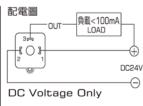
型式	壓力調整範圍ban	最高耐厭bar	測定厭力。。	重量に
Model	Press Adj. Range bar	Surge Pres.		Weight PSL
050K	6~50	200	25	0.8
100K	15~100	300	45	0.8
200K	30~200	300	100	0.8
280K	40~280	350	110	0.8
400K	50~400	450	180	0.8

② 設計資料 / Design Number





		_	
1	本體(鋁合金6061) Housing (Aluminum 6061)	5	彈簧 Spring
2	開關感應座 Switch Sensing Block	6	壓力調整鈕 Pressure Adj. knob
3	伺服柱塞 Servo-Piston	7	感應開關 Proximity Sensor
4	接管孔口(1/4" PT) Connection Port (1/4" PT)	8	電氣接頭 Electrical connection



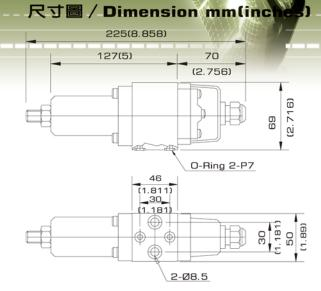




Drain Type Pressure Switches

最適合要求上下點,壓差小需作補壓之機械 Slight High-Low Differential Pressure Type For pressure compensation machine application.

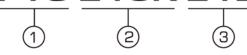






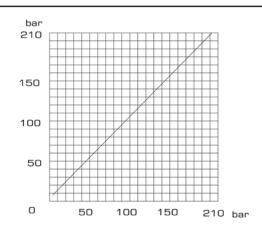
選購型號 / Ordering Code

PYC-210K-21B



- ① 型式 / Model 導壓回油式 Subplate mounting Precision switching long mechanical life
- ② 壓力範圍 / Pressure Adj. Range 10~210 bar
- ③ 設計資料 / Design Letter

性能圖 / Performance Curves



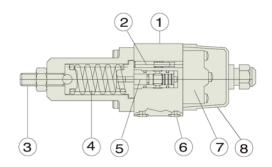


微動開關使用容量 Switching Capacity

測定壓力bar: Set Pres. 110bar

電源 Power Source	交流 AC	直流 DC		
電壓 Volt (V)	125,250,480	125	250	
電流 Amp. (A)	15	0.5	0.25	



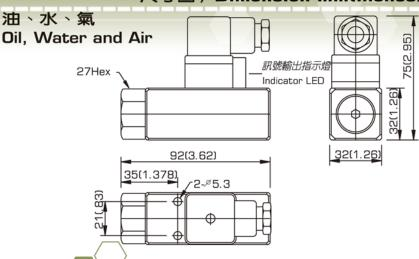


1	本體(鑄鐵) Housing (FC25)	5	伺服柱塞 Servo-Piston
2	微動開關導柱 Microswitch Guide	6	O型油封 O-Ring-P7
3	壓力調整螺絲 Pressure Adjustment Screw	7	微動開關 Microswitch
4	彈簧 Spring	8	護蓋 Cover



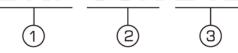
低壓隔膜式壓力開關 Low Pressure Diaphragm Pressure Switch

尺寸圖 / Dimension mm(inches)



性能圖 / Performance Curves

DNP-08K-21B



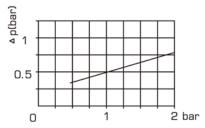
●型式 / Model

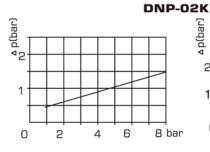
一般型隔膜式 General Diaphragm Type

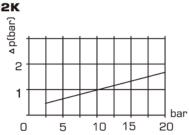
② 壓力範圍 / Pressure Adj. Range

型式 Model	壓力調整範圍 _{bar} Press Adj. Range bar	最高耐壓 bar Surge Pres. bar		重量 _{kg} Weight DNP
02K	0.5~2.0	80	1	0.2
08K	1.5~8.0	80	4	0.2
20K	2.0~2.0	80	5	0.2

③ 22B:無輸出指示燈Without indicator LED 06i:附訊號輸出指示燈With indicator LED



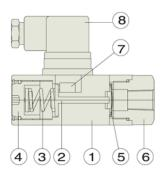




DNP-08K

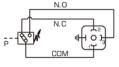
DNP-20K

剖面圖 / Schematic Cross-Section



1	本體(鋁合金6061) Housing (Aluminum 6061)	5	隔膜 Diaphragm	
2	伺服柱塞 Servo-Piston	6	接管孔口(1/4" PT) Connection Port (1/4" PT)	
3	彈簧 Spring	7	微動開關 Microswitch	
4	壓力調整鈕 Pressure Adj. knob	8	電氣接頭 Electrical connection	

油電符號表/Graphic Symbol



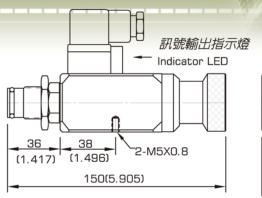
N.O=Normally open N.C=Normally close Switching capacity 領動開辟容量 電阻 線圖 22B:250VAC:3A 30VDC:2A 06i:24~250V(DC/AC)<0.6A

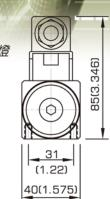




尺寸圖 / Dimension mm(inches)









選購型號 / Ordering Code

DNC-250K-22B

1 2 3

① 型式 / Model

壓力直讀式,插式型 Direct Pressure Read-out, Screw-in type

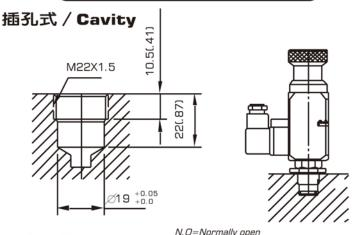
② 壓力範圍 / Pressure Adj. Range

型式 Model	壓力調整範圍 bar Press Adj. Range bar	最高耐壓 _{bar} Surge Pres. bar	測定壓力bar Set Pres. bar	重量 _{kg} Weight DNC
040K	8~40	80	20	1.0
070K	10~70	150	38	1.0
100K	15~100	150	50	1.0
150K	20~150	250	70	1.0
250K	40~250	400	100	1.0
360K	50~360	400	200	1.0

② 22B:無輸出指示燈Without indicator LED 06i:附訊號輸出指示燈With indicator LED

性能圖 / Performance Curves

請參閱DNA表列 See Table DNA Series.

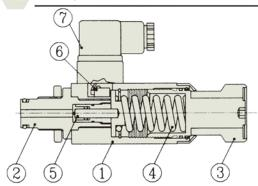


油電符號表/Graphic Symbol

N.O=Normally open
N.C=Normally close

Switching capacity 微動開關容量 電阻/線圖

22B:250VAC:3A 30VDC:2A 06i:24~250V(DC/AC)<0.6A



_				
	1	本體(鑄鐵) Housing (Casting-Iron)	5	伺服柱塞 Servo-Piston
	2	接管孔口(1/4" PT) Connection Port (1/4" PT)	6	微動開關 Microswitch
	3	壓力調整鈕 Pressure Adj. knob	7	電氣接頭 Electrical connection
	4	彈簧 Spring		

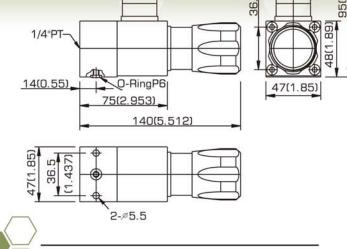


油電壓力開關 Pressure Switches

尺寸圖 / Dimension mm(inches)

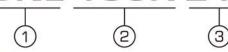
511





選購型號 / Ordering Code

DNL-100K-21B



1 型式 / Model

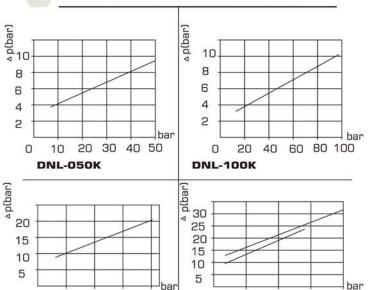
壓力直讀式,標準型 Direct pressure read-out, Heavy-duty microswitch

② 壓力範圍 / Pressure Adj. Range

型式 Model	壓力調整範圍 _{bar} Press Adj. Range bar	最高耐壓 bar Surge Pres. bar		重量 _{kg} Weight DNL
050K	8~50	200	25	1.0
100K	15~100	300	45	1.0
200K	30~200	300	100	1.0
280K	40~280	350	110	1.0
400K	50~400	450	180	1.0

③ 設計資料 / Design Letter

性能圖 / Performance Curves



20

0

5

0

DNL-200K

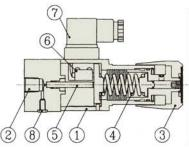
10

15

0

DNL-280K DNL-400K

剖面圖 / Schematic Cross-Section



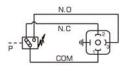
1	本體(鑄鐵) Housing (Casting-Iron)	5	伺服柱塞 Servo-Piston
2	接管孔口(1/4" PT) Connection Port (1/4" PT)	6	微動開關 Microswitch
3	壓力調整鈕 Pressure Adj. knob	7	電氣接頭 Electrical connection
4	彈簧 Spring	8	貼壁油□ O-ring P6 (M5xP0.8)

油電符號表/Graphic Symbol

100

200 300

400

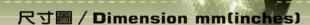


N.O=Normally open N.C=Normally close Switching capacity (教動開際容量 電阻/終画 22B:250VAC:3A 30VDC:2A 06i:24~250V(DC/AC)く0.6A

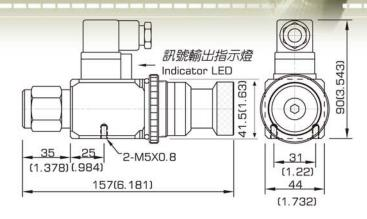








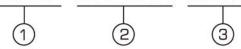






選購型號 / Ordering Code

DNF-250K-22B



型式 / Model

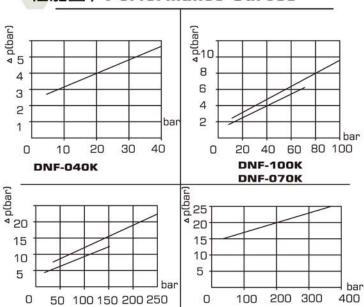
壓力直讀式,面板固定型 Direct pressure read-out, Panel mounting type

② 壓力範圍 / Pressure Adj. Range

型式 Model	壓力調整範圍 _{bar} Press Adj. Range bar	最高耐壓bar Surge Pres. bar	測定壓力bar Set Pres. bar	重量 _{kg} Weight DNF
040K	6~40	150	20	1.2
070K	10~70	150	38	1.2
100K	15~100	250	50	1.2
150K	20~150	200	70	1.2
250K	40~250	400	100	1.2
360K	50~360	400	200	1.2

🔞 22B:無輸出指示燈Without indicator LED 06i:附訊號輸出指示燈With indicator LED

性能圖 / Performance Curves

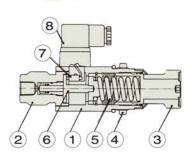


DNF-150K DNF-250K

100 200 300 400 0

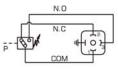
DNF-360K

剖面圖 / Schematic Cross-Section



1	本體(鑄鐵) Housing (Casting-Iron)	5	彈簧 Spring
2	接管孔口(1/4" PT) Connection Port (1/4" PT)	6	伺服柱塞 Servo-Piston
3	壓力調整鈕 Pressure Adj. knob	7	微動開關 Microswitch
4	面板固定螺帽 Knob Set Screw	8	電氣接頭 Electrical connection

油電符號表/Graphic Symbol



N.O=Normally open Switching capacity 微動開關容量 電阻/線圖 22B:250VAC:3A 30VDC:2A 06i:24~250V(DC/ACX 0.6A



選購型號 / Ordering Code

DNA-250K-22B



1 型式 / Model

壓力直讀式,標準型

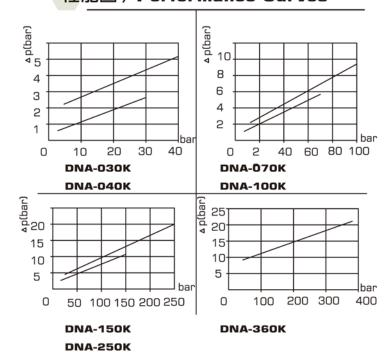
Direct Pressure Read-out, Standard type

② 壓力範圍 / Pressure Adj. Range

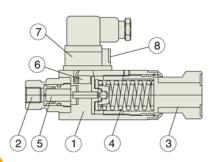
型式 Model	壓力調整範圍 bar Press Adj. Range bar	最高耐壓 bar Surge Pres. bar	測定壓力bar Set Pres. bar	重量 _{kg} Weight DNA
030K	4~30	80	14	1.0
040K	8~40	150	20	1.0
070K	10~70	150	38	1.0
100K	15~100	250	50	1.0
150K	20~150	250	70	1.0
250K	40~250	400	100	1.0
360K	50~360	400	200	1.0

② 22B:無輸出指示燈Without indicator LED 06i:附訊號輸出指示燈With indicator LED

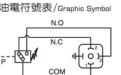
性能圖 / Performance Curves



剖面圖 / Schematic Cross-Section



				_ >
1	本體(鑄鐵) Housing (Casting-Iron)	5	柱塞 Piston	
2	接管孔口(1/4PT/NPT/PF) Connection Port (1/4PT /NPT/PF)	6	微動開關 Microswitch],
3	壓力調整鈕 Pressure Adj. knob	7	電氣接頭 Electrical connection	5
4	彈簧 Spring	8	訊號輸出指示燈 Indicator LED	2



N.O=Normally open

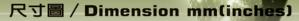
Switching capacity 放動開闢容量 雷阳/線屬

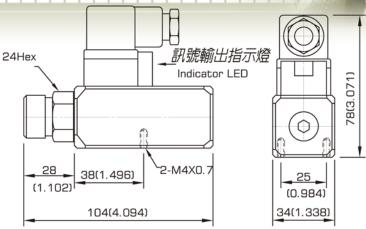
22B:250VAC:3A 30VDC:2A 06i:24~250V(DC/AC)<0.6A



油電壓力開關。 Pressure Switches



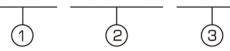






選購型號 / Ordering Code

DNB-250K-22B



1 型式 / Model 一般型

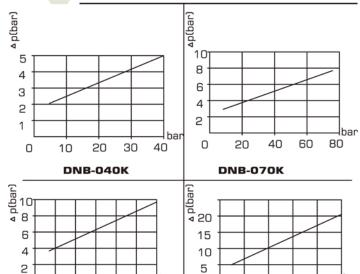
General type

② 壓力範圍 / Pressure Adj. Range

型式 Model	壓力調整範圍 _{bar} Press Adj. Range bar	最高耐壓 bar Surge Pres. bar	測定壓力bar Set Pres. bar	重量 _{kg} Weight DNB
040K	6~40	150	18	0.6
070K	10~70	150	30	0.6
150K	20~150	250	70	0.6
250K	40~250	250	100	0.6

3 22B:無輸出指示燈Without indicator LED 06i:附訊號輸出指示燈With indicator LED

性能圖 / Performance Curves



har

150

DNB-150K

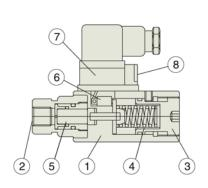
100

50

DNB-250K

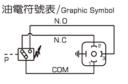
0

剖面圖 / Schematic Cross-Section



_			
1	本體(鑄鐵) Housing (Casting-Iron)	5	柱塞 Piston
2	接管孔口(1/4PT/NPT/PF) Connection Port (1/4PT /NPT/PF)	6	微動開關 Microswitch
3	壓力調整鈕 Pressure Adj. knob	7	電氣接頭 Electrical connection
4	彈簧 Spring	8	訊號輸出指示燈 Indicator LED

0



50 100 150 200 250

N.O=Normally open N.C=Normally close

Switching capacity 微動開關容量 電阻/線圖

22B:250VAC:3A 30VDC:2A 06i:24~250V(DC/AC×0.6A



油電壓力開關 Pressure Switches

尺寸圖 / Dimension mm(inches)



選購型號 / Ordering Code

DMB- 2P250A-PB

型式 / Model DMB 疊加式 DMB-Sandwich Type

🕝 配合閥規格 / For use with solenoid valves

02-ISO 03 / CETOP 3/NFPA D03 03-ISO 05 / CETOP 5/NFPA D05

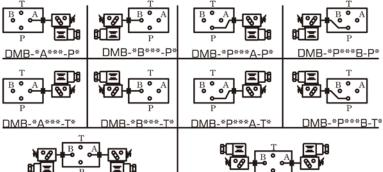
A:A port B:B port

🔞 壓力檢出管路 / P:P port Pressure Transforms Line -W:A&B port

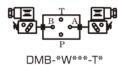
4 壓力範圍 / Pressure Adj. Range

型式 Model	壓力調整範圍	測定壓力bar
	Press Adj. Range bar	Set Pres.bar
40K	6~40	20
70K	8~70	30
150K	15~150	70
250K	40~250	100

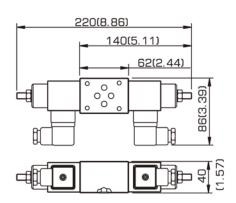
- $oldsymbol{6}$ 電器插頭座位 / Position of the electrcal connection
- ☑ B:無輸出指式燈/Without indicator LED i:附訊號指式燈/With indicator LED





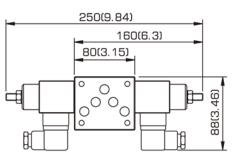


尺寸圖 / Dimension mm(inches)



型式 Model	重量 Weight
DMB-02P(A.B)	0.55 kgs
DMB-02W	0.8 kgs

For use with ISO 03/CETOP 3/NFPA D03 Standard Solenoid Valves

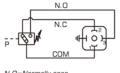




型式 Model	重量 Weight
DMB-03P(A.B)	0.9 kgs
DMB-03W	1.5 kgs

For use ISO 05/CETOP 5/NFPA D05 Standard Solenoid Valves





N.C=Normally close

Switching capacity 微動開關容量 電阻/線圖 22B:250VAC:3A 30VDC:2A 06i:24~250V(DC/ACX 0.6A





油電壓力開關。 Pressure Switches





DNM-2P-250A-Pi



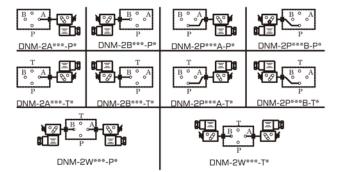
① 型式 / Model 壓力直讀式,疊加式 Direct Pressure Read-out, Sandwich Type

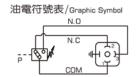
② 配合閥規格 /
For use with solenoid valves

02-ISO 03 / CETOP 3/NFPA D03 03-ISO 05 / CETOP 5/NFPA D05

A:A port B:B port

③ 壓力檢出管路 / P:P port
Pressure Transforms Line — W:A&B port





N.O=Normally open
N.C=Normally close

Switching capacity 微動開關容量 電阻/線圖

22B:250VAC:3A 30VDC:2A 06i:24~250V(DC/AC)<0.6A

性能圖 / Performance Curves

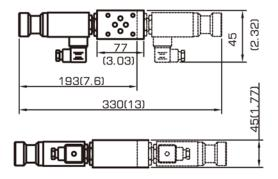
請參閱DNA表列 See Table DNA Series.

☑ 壓力範圍 / Pressure Adj. Range

型式 Model	壓力調整範圍 bar Press Adj. Range bar	測定壓力bar Set Pres.bar	
040K	6~40	20	
100K	15~100	50	
250K	40~250	100	

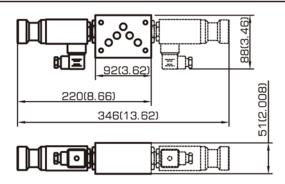
- ⑤ 調壓向位 / Position of the pressure adj.
- 6 電器插頭座位 / Position of the electrcal connection
- ☑ B:無輸出指式燈/Without indicator LEDi:附訊號指式燈/With indicator LED

尺寸圖 / Dimension mm (inches)



型式 Model	重量 Weight	
DNM-02P(A.B)	2.1 kgs	
DNM-02W	3.1 kgs	

For use with ISO O3/CETOP 3/NFPA DO3 Standard Solenoid Valves



型式 Model	重量 Weight	
DNM-03P(A.B)	3.1 kgs	
DNM-03W	4.1 kgs	

For use with ISO 05/CETOP 5/NFPA D05 Standard Solenoid Valves



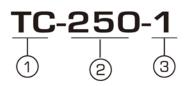


油電壓力開關 Pressure Switches

尺寸圖 / Dimension mm(inches)







●型式 / Model

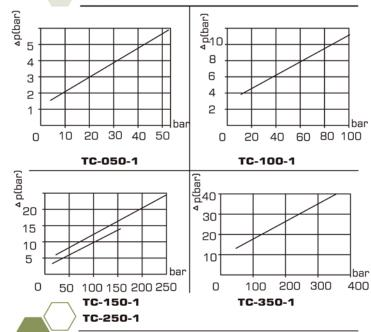
一般型:小型壓力開關 Small Pressure Switches

② 壓力範圍 / Pressure Adj. Range

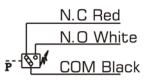
型式 Model	壓力調整範圍 bar Press Adj. Range bar	最高耐壓 bar Surge Pres. bar		重量 _{kg} Weight TC
050K	6~50	150	25	0.15
100K	10~100	300	50	0.15
150K	20~150	300	70	0.15
250K	30~250	350	100	0.15
350K	40~350	400	200	0.15

1:1/4"PT(RC) 2:1/4"NPT 3:1/4"PF(G) 26.5(1.04) 1/4"PT(N)124" 23 (0.905) 1/4"DT(N)124" 13(0.512)

性能圖 / Performance Curves



油電符號圖 / Graphic Symbol

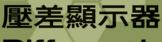


N.O=Normally open
N.C=Normally close

Switching capacity 微動開關容量 電阻/線圖 250VAC:3A 30VDC:2A







Differential Pressure Indicator

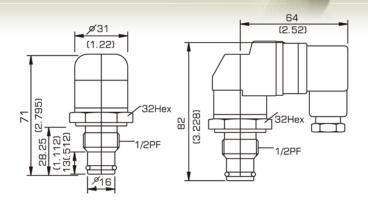


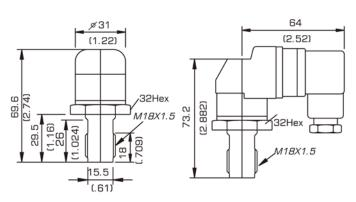


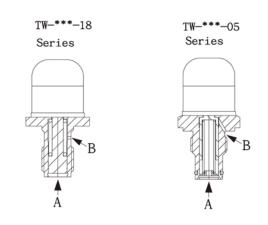


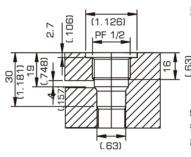


- 1 型式 / Model
- ② V=紅綠兩色壓差顯示 Visual indicator S=紅綠兩色+訊號輸出壓差顯示 Visual-Electrical indicator
- 動作壓力 / React to pressure differential3=3 bar (43psi)5=5 bar (72psi)
 - 7=7 bar (100psi)
- ④ 感壓孔□A / Reaction to the A port
 感壓孔□B / Reaction to the B port
- 5 05=1/2 PF 18=M18X1.5

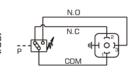









油電符號圖/Graphic Symbol



Switching capacity 微動開關容量 電阻/線圖 250VAC:3A 30VDC:2A

N.O=Normally open

N.O=Normally open





Distributed by / 代理商:

昆山苏美自动化科技有限公司

Kunshan Sumei Automation Technology Co,LTD

TEL: (+86) 512-57910267 57914649 FAX: (+86) 512-82092939

Mail: kssumei@163.com Web: http://www.smzdh.com