Monitoring Relays 3-Phase Sequence and Phase Loss Types DPA51, DPA71







- · 3-phase monitoring relay for phase sequence and phase loss
- . Detects when all phases are present and have the correct sequence
- Measures own power supply
- Power supply range: 208 to 480 VAC (±15%)
- Output: 5 A SPDT relay (DPA51) or 5 A DPDT relay (DPA71) normally energized
- . For mounting on DIN-rail in accordance with **DIN/EN 50 022**
- 17.5 mm (DPA51) or 35.5 mm (DPA71) DIN-rail housing (DIN 43880)
- LED indication for relay and power supply ON

Product Description

3-Phase relay for detection of incorrect phase sequence, total and partial phase loss. Supply range from 208 to 480 VAC covered by three multivoltage relay. For mounting on DIN-rail. Housing 17.5 mm wide for SPDT version and 35.5 mm for DPDT version, suitable both for back and front panel mounting. The device detects regenerated voltage up to 85% of the nominal voltage (phasephase).

Ordering Key	DPA 51 C M44
Housing ————	
Function ————	
Туре ———	
Item number ————	
Output ————	
Power supply ————	

Type Selection

Mounting	Output	Supply: 208 to 480 VAC	Supply: 208 to 240 VAC	Supply: 380 to 480 VAC
DIN-rail DIN-rail	SPDT DPDT	DPA 51 C M44	DPA 71 D M23	DPA 71 D M48

Input Specifications		
Input L1, L2, L3	Terminals L1, L2, L3 Measures on own supply	
Measuring range 208 to 480 VAC (DPA51CM44) 208 to 240 VAC (DPA71DM23) 380 to 480 VAC (DPA71DM48)	177 to 275 VAC	
ON-level	> 85% of the phase- phase voltage	

Output Specifications

Output	SPDT or DPDT relay, N.E.
Rated insulation voltage	250 VAC
Contact ratings (AgSnO ₂) DPA51 (SPDT):	μ
Resistive loads AC 1 DC 12	5 A @ 250 VAC 5 A @ 24 VDC
Small inductive loads AC 15 DC 13	2.5 A @ 250 VAC 2.5 A @ 24 VDC
DPA71 (DPDT) Resistive loads AC 1	5 A @ 250 VAC
Small inductive loads AC 15 DC 13	3 A @ 250 VAC 3 A @ 24 VDC
Mechanical life	≥ 30 x 10 ⁶ operations
Electrical life	\geq 10 ⁵ operations (at 5 A, 250 V, cos φ = 1)
Operating frequency	≤ 7200 operations/h
Dielectric strength Dielectric voltage Rated impulse withstand volt.	≥ 2 kVAC (rms) 4 kV (1.2/50 µs)

Supply Specifications		
Power supply Rated operational voltage through terminals: L1, L2, L3 DPA51CM44	Overvoltage cat. II (IEC 60664, IEC 60038) 208 to 480 VAC ± 15%,	
DPA71DM23	208 to 480 VAC ± 15%, 45 to 65 Hz 208 to 240 VAC ± 15%,	
DPA71DM48	45 to 65 Hz 380 to 480 VAC ± 15%,	
	45 to 65 Hz	
Rated operational power DPA51	13 VA @ 400 VAC, 50 Hz Supplied by L2 and L3	
DPA71	10 VA @ 400 VAC, 50 Hz 6 VA @ 230 VAC, 50 Hz Supplied by L2 and L3	

General Specifications

Reaction time	
Alarm ON delay	< 100 ms
Alarm OFF delay	< 300 ms
Accuracy	(15 min warm-up time)
Temperature drift	± 1000 ppm/°C
Repeatability	± 0.5% on full scale
Indication for	
Power supply ON	LED, green
Relay ON	LED, yellow
Environment	
Degree of protection	IP 20
Pollution degree	3
Operating temperature	
(DPA51)@ Max. voltage, 50 Hz	-20 to +60°C, R.H. < 95%
(DPA51)@ Max. voltage, 60 Hz	-20 to +50°C, R.H. < 95%
(DPA71)	-20 to +50°C, R.H. < 95%
Storage temperature	-30 to +80°C, R.H. < 95%
Housing dimensions	
DPA51	17.5 x 81 x 67.2 mm
DPA71	35.5 x 81 x 67.2 mm
Weight	Approx. 75 g
Screw terminals	
Tightening torque	Max. 0.5 Nm
	acc. to IEC 60947
Approvals	UL, CSA (DPA51 only)
CE Marking	Yes
EMC	Electromagnetic Compatibility
Immunity	According to EN 61000-6-2
Emission	According to EN 61000-6-3

Mode of Operation

DPA51 and DPA71 monitor their own 3-phase power supply voltage.

The relays operate when all the phases are present and the phase sequence is correct.

The relays release when one phase-phase voltage drops

below 85% of the other phase-phase voltages or when the phase sequence is wrong.

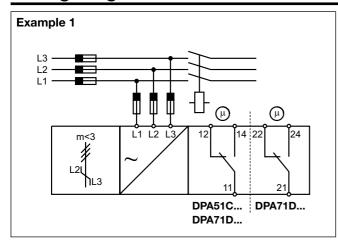
Example 1

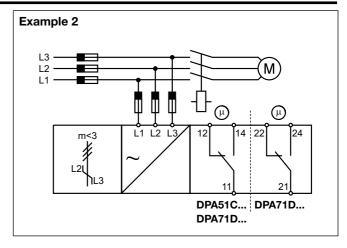
The relay monitors that the power supply has the correct phase sequence and that all phases are present.

Example 2

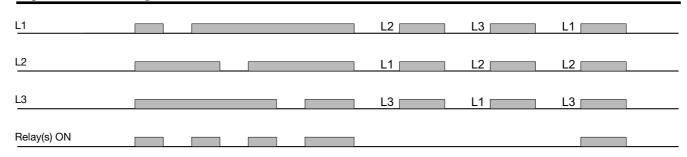
The relay releases in case of interruption of one or more phases, provided that the regenerated voltage does not exceed 85% of the phase-phase voltage.

Wiring Diagrams





Operation Diagram



Dimensions

