
ADTS3 SERIES

3.5 x 6mm TACT SWITCH



FEATURES

Sharp click feel with a positive tactile feedback.

Ultraminiature structure suitable for high density mounting. Economic but high reliability.

Insert molded contacts with special treatment prevents flux build-up during soldering and permits auto-dipping.

MATERIALS

COVER: Stainless Steel.

BASE: UL94V-0 Nylon, High Temperature Thermoplastic.

Color: Black

STEM: UL94V-0 Nylon, High Temperature Thermoplastic.

Color: Brown(160gf), Red(260gf), Salmon(320gf), Yellow(520gf)

DOME CONTACT: Stainless with silver cladding. TERMINALS: Brass with silver plated.

GENERAL SPECIFICATIONS

ELECTRICALS

Electrical life: 50,000 cycles for 160gf, 320gf.

30,000 cycles for 260gf, 520gf.

Rating: 50 mA,12 VDC. Contact resistance: 100 milliohms max.

Insulation resistance: 100 megohms min. 500 VDC.

Dielectric Strength: 250 VAC /1 minute. Contact Arrangement: 1 pole 1 throw.

MECHANICALS

Actuation Force: 520 ± 130gf Yellow (Y)

320 <u>+</u> 80gf Salmon (S) 260 + 50gf Red (R) 160 + 50gf Brown (N)

Stoke: $0.25 + 0.2 \, \text{mm}$

- 0.1 mm

Operating Temperature Range: -25°C to + 70°C -30°C to + 80°C Storage Temperature Range:

MIL-STD-202F METHOD 201A. Vibration resistance:

Frequency: 10-55-10Hz/1minute.

Directions: X,Y,Z, three mutually perpendicular directions.

Time: 2 hours each direction.

High reliability.

MIL-STD-202F METHOD 213B. Shock resistance:

CONDITIONA.

Gravity: 50G (peak value), 11 msec.

Direction and times: 6 sides and 3 times in each direction.

High reliability.

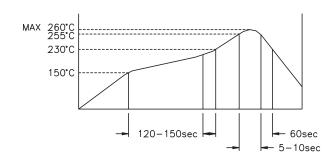
SPECIFICATIONS SUBJECT TO CHANGE WITHOUT NOTICE.

SOLDERING PROCESSES

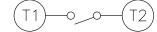
HAND SOLDERING: 320°C max. for 2.5 seconds max. (30 watt iron).

REFLOW SOLDERING: 260°C max.

WAVE SOLDERING: 360°C max. for 5 seconds max (1.6 mm Board thickness).



CIRCUIT



ADTS

B = Tube Package R = Tape & Reel = Bag for Thru-hole type

Color Of Stem For Operating Force:

V = Lead Free Solerable

N = Brown, 160gf

R = Red, 260gf

S = Salmon, 320gf

Y = Yellow, 520gf

Dimension H:

HOW TO ORDER

1 = 4.3mm

2 = 5.0 mm

Product Size: 3 = 3.5 x 6mm

M: Surface Mounting Type

ML: Surface Mounting Type

: Through Hole Type

SPECIFICATIONS SUBJECT TO CHANGE WITHOUT NOTICE.

