

PWR70C Series

3 Watt, High Isolation, Unregulated DC/DC Converters

FEATURES

- Tested in compliance with UL544
- Output power to 3W
- High isolation voltage: 5000Vpk tested
- Six-sided shielding
- Input and output filtering
- Low profile package: 0.4" High

APPLICATIONS

- Power for data acquisition, op amps, etc.
- Process control
- Portable equipment
- Test equipment


PRODUCT OVERVIEW

The PWR70C is a dual-output DC/DC converter designed for general purpose power conversion applications where high efficiency is more important than load regulation.

The PWR70C provides a bipolar output voltage approximately equal to the input voltage magnitude. It operates over an input voltage range of 10VDC to 18VDC. Isolation voltage is tested at 5000Vpk.

Six-sided shielding suppresses electromagnetic radiation which could disturb sensitive analog measurements or interfere with system timing signals. Input filtering minimizes reflected ripple current. Output ripple voltage and switching transients are reduced by filtering the PWR70C outputs.

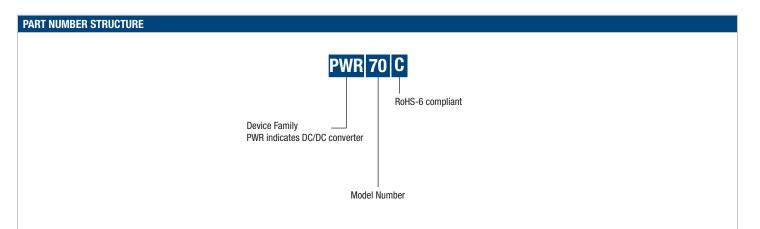
The PWR70C is tested in compliance with UL544, VDE750, and CSA C22.2 dielectric withstand voltage requirements.







3 Watt, High Isolation, Unregulated DC/DC Converters



ELECTRICAL SPECIFICATIONS

At Ta = +25°C, +Vin = 15VDC, and $Iout = \pm 15mA$ unless otherwise noted.

PARAMETER	CONDITIONS	MIN	TYP	MAX	UNITS
INPUT			45		1/00
Rated Voltage		10	15	40	VDC
Voltage Range	, O A	10	05	18	VDC
Input Current	$I_{OUT} = \pm 3mA$		25	150	mA mA
Ripple Current	$I_{\text{OUT}} = \pm 33\text{mA}$		10	150	1
nippie Guitelit	$I_{\text{OUT}} = \pm 33\text{mA}$		10		mAp-p
ISOLATION					
Test Voltage	60s, 60Hz	5000			Vpk
Resistance			10		GΩ
Capacitance			12		pF
Leakage Current	$V_{ISO} = 240VAC, 60Hz$			2	μΑ
OUTPUT					
Rated Voltage			±15		VDC
Voltage Accuracy				±5	%
Rated Current			±15		mA
Current Range		0		±100	mA
Line Regulation	10VDC < Vin < 18VDC		1.08		V/V
Load Regulation	± 3 mA $<$ lout $< \pm 3$ 3mA		35		mV/mA
Ripple Voltage	$lout = \pm 3mA$		10		mVp-p
	$lout = \pm 33mA$			80	mVp-p
TEMPERATURE					
Specification		-25		+85	°C
Operating		-55		+125	°C
Storage		-65		+150	°C

PWR70C Series

3 Watt, High Isolation, Unregulated DC/DC Converters

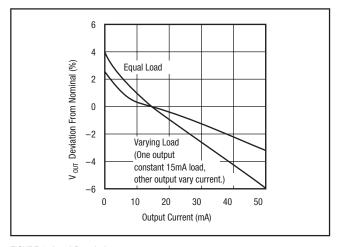


FIGURE 1. Load Regulation.

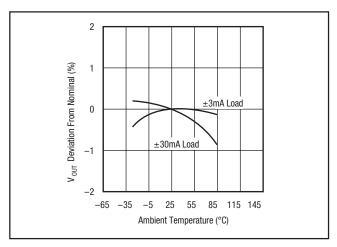


FIGURE 2. Temperature Drift.



Murata Power Solutions, Inc.

11 Cabot Boulevard, Mansfield, MA 02048-1151 U.S.A. Tel: (508) 339-3000 (800) 233-2765 Fax: (508) 339-6356

www.murata-ps.com email: sales@murata-ps.com ISO 9001 REGISTERED

07/30/08

Murata Power Solutions, Inc. makes no representation that the use of its products in the circuits described herein, or the use of other technical information contained herein, will not infringe upon existing or future patent rights. The descriptions contained herein do not imply the granting of licenses to make, use, or sell equipment constructed in accordance therewith. Specifications are subject to change without notice.

USA: Mansfield (MA), Tel: (508) 339-3000, email: sales@murata-ps.com
Canada: Toronto, Tel: (866) 740-1232, email: toronto@murata-ps.com
UK: Milton Keynes, Tel: +44 (0)1908 615232, email: mk@murata-ps.com

France: Montigny Le Bretonneux, Tel: +33 (0)1 34 60 01 01, email: france@murata-ps.com

Germany: München, Tel: +49 (0)89-544334-0, email: munich@murata-ps.com

Japan: Tokyo, Tel: 3-3779-1031, email: sales_tokyo@murata-ps.com

Osaka, Tel: 6-6354-2025, email: sales_osaka@murata-ps.com

Website: www.murata-ps.jp

China: Shanghai, Tel: +86 215 027 3678, email: shanghai@murata-ps.com Guangzhou, Tel: +86 208 221 8066, email: guangzhou@murata-ps.com