# NLP65-3300






LOW POWER AC/DC POWER SUPPLIES

33W AC/DC Universal Input Switch Mode Power Supplies

- 5.0 x 3.0 inch card and 1.26 inch package (1U applications)
- EN61000-3-2 compliance option (HCC)
- Overvoltage and short circuit protection
- EN55022, EN55011 conducted emissions level B
- EN61000-4-2,-3,-4, -5, -6 immunity compliant
- Enclosure and cover kit options

**OUTPUT SPECIFICATIONS** 

The NLP65-3300 is a 33W universal input AC/DC power supply on a 5 x 3 inch card with a maximum component height of 1.26 inches for use in 1U applications. This model has the option of input harmonic current correction in the same package size making the series ideal for product designs that will need to comply with EN61000-3-2 legislation. The NLP65-3300 provides 33W of output power with free air convection cooling. The NLP65, with full international safety approval and the CE mark, meets conducted emissions EN55022 level B and has immunity compliance to EN61000-4-2,-3,-4, -5, -6. The series is available in a factory installed enclosure with an IEC connector and output connector on flying leads plus a cover kit for self-installation is also available as an accessory. The NLP65 series is designed for use in low power data networking, computer and telecom applications such as hubs, routers, POS terminals, internet servers, cable modems and PABX's. This list is not exclusive as the generic feature set of the NLP65 series with industry standard output configurations provides a solution for most low power applications including many industrial applications.



**((**LVD)

2 YEAR WARRANTY

All specifications are typical at nominal input, full load at 25°C unless otherwise stated

**SPECIFICATIONS** 

Total regulation	Line and load	±3.0% max.
Rise time	At turn-on	1.0s, max. @ 230VAC
Transient response	Main output 25% step at 0.1A/µs	5.0% or 165mV max. dev., 1ms max. recovery to 1%
Temperature coefficient		±0.02%/°C
Overvoltage protection		125%, ±10%
Short circuit protection	Cyclic operation	Yes, indefinite
Minimum output current	Single	(See Note 6)
INPUT SPECIFICATIONS	S	
Input voltage range (See Note 1)	Nominal	85 to 264VAC 120 to 370VDC
Input frequency range		47Hz to 63Hz
Input surge current (cold start)	120VAC 230VAC	17A max. 32A max.
Safety ground leakage current	120VAC, 60Hz 230VAC, 50Hz	0.7mA 1.4mA
Inrush current	230VAC	32A max.
Input current	120VAC, with PF 230VAC, with PF 120VAC, without 230VAC, without	C 0.25A rms PFC 0.7A rms
Input fuse	UL/IEC127	250VAC S 3.15A

EMC CHARACTERISTICS (4, 10)	ЕМС	CHARACTERISTICS	(4, 10)
-----------------------------	-----	-----------------	---------

Conducted emissions	EN55022, FCC part 15,	(Note 3) Level B
Radiated emissions	EN55022, FCC part 15	Level A
ESD air	EN61000-4-2, level 3	Perf. criteria 1
ESD contact	EN61000-4-2, level 4	Perf. criteria 1
Surge	EN61000-4-5, level 3	Perf. criteria 1
Fast transients	EN61000-4-4, level 3	Perf. criteria 1
Radiated immunity	EN61000-4-3, level 3	Perf. criteria 2
Conducted immunity	EN61000-4-6, level 3	Perf. criteria 2

### **GENERAL SPECIFICATIONS**

Hold-up time	230VAC, 50Hz	78ms @ 33W
Efficiency		64% typical
Isolation voltage	Input/output Input/chassis	3000VAC 1500VAC
Switching frequency	Fixed	100kHz, ±5kHz
Approvals and standards (See Notes 9 and 11)	EN60950, VDE0805, IEC95 UL1950, CSA C22.2 No. 95 EN41003 (BAB	
Weight		283g (10 oz)
MTBF	MIL-HDBK-217F	150,000 hours min.

### **ENVIRONMENTAL SPECIFICATIONS**

Thermal performance (See Notes 1 and 2)	Operating temperature Non-operating 50°C to 70°C ambien convection cooled Peak (0°C to +50°C,	-40°C to +85°C at, 0.65W/°C
Relative humidity	Non-condensing	5% to 95% RH
Altitude	Operating Non-operating	10,000 feet max. 30,000 feet max.
Vibration (See Note 5)	5Hz to 500Hz	2.4G rms peak
Shock	per MIL-STD-810E	516.4 Part IV

## NLP65-3300 Single output



LOW POWER AC/DC POWER SUPPLIES

33W AC/DC Universal Input Switch Mode Power Supplies

2

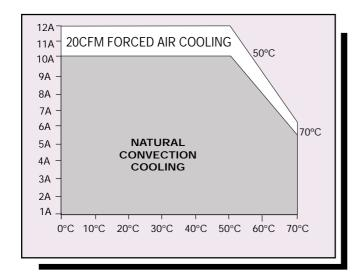
For the most current data and application support visit www.artesyn.com/powergroup/products.htm

OUTPUT	OUTPUT	CURRENT	RIPPLE (3)	TOTAL	OVP	MODEL
VOLTAGE	MAX	PEAK <sup>(2)</sup>	RIPPLE (9)	REGULATION	OVP	NUMBER
+3.3V	10A	13A	50mV	±99mV	125%, ±10%	NLP65-3300

#### Notes

- 1 When the input voltage is less than 90VAC the operating temperature range is 0°C to +40°C. The ripple and regulation specifications may not be met.
- 2 Peak output current lasting less than 60 seconds with duty cycle less than 5%. During peak loading, output voltage may exceed total regulation limits.
- 3 Figure is peak-to-peak for convection power rating. Output noise measurements are made across a 20MHz bandwidth using a 6 inch twisted pair, terminated with a 10μF electrolytic capacitor and a 0.1μF ceramic capacitor.
- 4 For EMI compliance, the unit must be used in a system application where the earth pads are connected to a metal chassis.
- 5 Three orthogonal axes, random vibration 10 minutes for each axes, 2.4G rms 5Hz to 500Hz.
- To maintain stated regulation then:I ≥ 1.0A

- 7 For optimum reliability, no part of the heatsink should exceed 120°C, and no semiconductor case temperature should exceed 130°C.
- 8 CAUTION: Allow a minimum of 1 second after disconnecting line power when making thermal measurements.
- 9 This product is only for inclusion by professional installers within other equipment and must not be operated as a stand alone product.
- 10 For system EMI compliance, a ground choke may be required before connecting the ground wire to the chassis. It is recommended that, when used, this ground choke be placed as close as possible to the systems AC inlet to eliminate noise pick-up in the system.
- 11 Require a minimum mounting stand-off of 0.25 inches (6.35mm) in the end use product.



## NLP65-3300 Single output



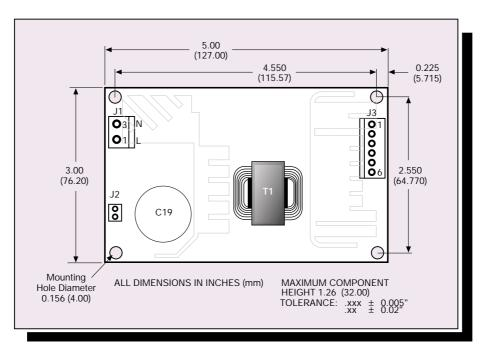
LOW POWER AC/DC POWER SUPPLIES

33W AC/DC Universal Input Switch Mode Power Supplies

For the most current data and application support visit www.artesyn.com/powergroup/products.htm

### **Mechanical Notes**

A All dimensions are in inches (mm).



INPUT		
PIN CONNECTIONS		
J1		
Pin 1	AC Line	
Pin 2	No Pin	
Pin 3	AC Neutral	
J2		
Pin 1	Safety Ground	

OUTPUT PIN CONNECTIONS		
J3	SINGLE	
Pin 1	Vout	
Pin 2	Vout	
Pin 3	Vout	
Pin 4	Return	
Pin 5	Return	
Pin 6	Return	

### Input and output connectors

AC (J1) connector type Molex 26-60-4030 type.

DC (J3) connector type Molex 26-60-4060 type.

### Mating connectors

AC (J1) mating connector type Molex 09-50-3031 or equivalent with Molex 08-50-0105 or equivalent crimp terminals.

DC (J3) mating connector type Molex 09-50-3061 with Triurcon 6838 or equivalent crimp terminals.

#### **International Safety Standard Approvals**

VDE0805/EN60950/IEC950 File No. 10401-3336-1096 Licence No. 93678

**TL** UL1950 File No. E136005

CSA C22.2 No. 950 File No. LR41062C



Designed to meet, approval pending

Data Sheet @ Artesyn Technologies® 2002

The information and specifications contained in this data sheet are believed to be correct at time of publication. However, Artesyn Technologies accepts no responsibility for consequences arising from printing errors or inaccuracies. Specifications are subject to change without notice. No rights under any patent accompany the sale of any such product(s) or information contained herein.

www.artesyn.com