LDO03C Series 15 Watts

Total Power: Input Voltage: 3-13.8 Vdc No. of Outputs: Single

15 Watts

Special Features

- 3 A output current rating
- Input voltage range: 3-13.8 Vdc
- Adjustable out voltage: 0.59-5.1 V
- Optional factory setting with power good

- Excellent transient response
- Power enable
- Minimum airflow
- Small package
- Termination voltage capability
- RoHS compliant

Safety

UL, cUL 60950-1 TÜV Product Service (EN60950) Certificate No. TBD CB Report and Certificate to IEC60950



Electrical Specifications



Rev. 09.03.08 LDO03C

1 of 4

Output				
Output voltage	See Note 5	0.59-5.1 V		
Output setpoint accuracy	0.1% trim resistors	±1.0%		
Line regulation	Low line to high line	±0.5%		
Load regulation	Full load to min. load	±0.5%		
Min./max. load		0 A/3 A		
Overshoot	At turn-on	0.5% max.		
Undershoot	At turn-off	100 mV max.		
Ripple and noise 5 Hz to 20 MHz	See Note 1	25 mV Vin=5 V, Vout=2.5 V		
Transient response	See Notes 1, 2	235 mV max. deviation 20 μs recovery to within regulation band		
Input				
Input voltage range		3-13.8 Vdc		
Input current	Minimum load Remote OFF	50 mA 5 mA		
Input current (max.)	See Note 3	3 A @ lo max.		
Start-up time	Power up Remote ON/OFF	3 ms 2 ms		
General				
Efficiency (high input)	Vin=5 V, Vo=2.5 V, lo=3 A	90%		
Switching frequency	Fixed	1.5 MHz		
Material flammability		UL94V-0		
Weight		1.7 g (0.06 oz.)		
MTBF	12 V @ 40 °C, 100% load Bellcore 332	10,000,000 hours		
Coplanarity	Surface mount models 150			



Environmental Specifications

Thermal performance See Note 5	Operating ambient Non-operating ambient	-40 °C to +85 °C -40 °C to +125 °C				
Protection						
Short-circuit		Hiccup, non-latching				
Overvoltage protection		Hiccup, non-latching				
Recommended System Capacitance						
Input	See Note 6					
Output	See Note 7	0 µF				

Ordering Information									
Output			Output	Output					
Power	Input	Output	Current	Current	Efficiency	Regu	lation	Model	
(Max.)	Voltage	Voltage	(Min.)	(Max.)	(Typical)	Line	Load	Number ^(3,5)	
15W	3-13.8 Vdc	0.59-5.1 V	0 A	3 A	90%	±0.2%	±0.5%	LDO03C-005W05-VJ	
15W	3-13.8 Vdc	0.59-5.1 V	0 A	3 A	90%	±0.2%	±0.5%	LDO03C-005W05-HJ	
15W	3-13.8 Vdc	0.59-5.1 V	0 A	3 A	90%	±0.2%	±0.5%	LDO03C-005W05-SJ	

Part Number System with Options

Product Family	Rated Output Current	Performance	Input Voltage	Number of Pins Type of Output	Output Voltage	Mounting Option	Custom Option	RoHS Compliance
LDO	03	С	00	5W	05	V	Х	J
Product Family LDO = LDO Series	Rated Output Current 03 = 3 Amp	Performance C = Cost Optimized	Input Voltage 00 = 3-13.8 V	Type of Output 5W = 5 Pins and Wide Output	Output Voltage 05 = 0.59-5.1 V	Mounting Option V = Vertical H = Horizontal S = Horizontal SMT VS = Vertical SMT	Custom Option	RoHS Compliance J = Pb free (RoHS 6/6 compliant)

Output Voltage Adjustment of the LDO03C Series

The ultra-wide output voltage trim range offers major advantages to users who select the LDO03C series. It is no longer necessary to purchase a variety of modules in order to cover different output voltages. The output voltage can be trimmed in a range of 0.59-5.1 Vdc. When the LDO03C converter leaves the factory, the output has been adjusted to the default voltage of 0.59 V.

Notes:

- 1. Measured as per recommended system capacitance. See Technical Reference Note.
- 2. $di/dt = 10 A/\mu s$, Vin = Nom, Tc = 25 °C, load change = 0.50 lo to full lo and full lo to 0.50.
- 3. External input fusing is recommended.
- 4. Additional part numbers may be available with different output voltages.
- 5. Airflow dependent, 100 LFM minimum required.
- 6. No capacitors needed for ripple current stability.
- No capacitors needed for stability. 7.
- 8.
- TSE RoHS 5/6 (non Pb-free) compliant versions may be available on special request, please consult your local sales representative for details. 9.
- NOTICE: Some models do not support all options. Please contact your local Emerson Network Power representative or use the on-line model number search tool at http:// www.powerconversion.com/powergroup/products.htm to find a suitable alternative.

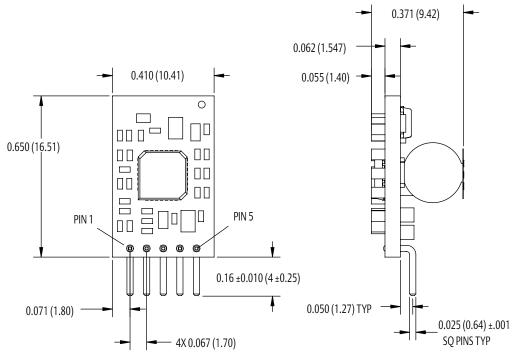
Rev.09.03.08 LDO03C 2 of 4

Mechanical Drawings

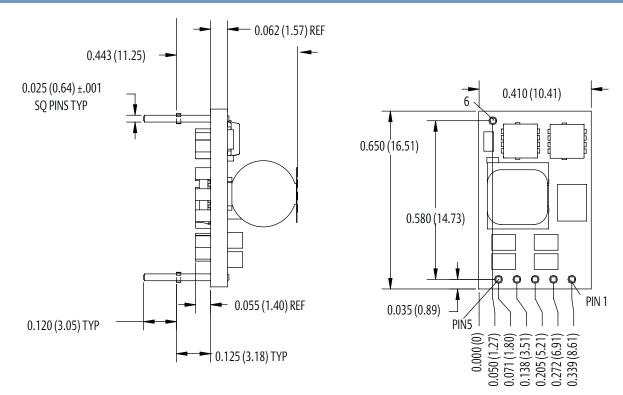
Rev. 09.03.08 LDO03C 3 of 4

Vertical Mount

Dimensions in inches (mm). Tolerances es (unless otherwise specified) 2 Places ±0.030 (±0.76) 3 Places ±0.010 (±0.25)

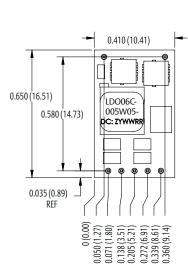


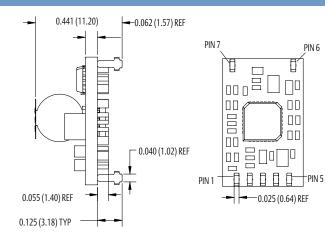
Horizontal Mount



Mechanical Drawings (Cont'd)

Surface Mount





Pin Assignments

Single Output

- 1. Enable
- 2. Vin
- 3. Common/RTN
- 4. Vout
- 5. PG/Trim
- 6. Mech Pin (Horz/SMT only)
- 7. Mech Pin (Horz/SMT only)

*This is a Preliminary Datasheet. Emerson Network Power reserves the right to make changes to the information contained herein without notice and assumes no liability as a result of its use or application.

Americas

5810 Van Allen Way Carlsbad, CA 92008 USA Telephone: +1 760 930 4600 Facsimile: +1 760 930 0698

Europe (UK)

Waterfront Business Park Merry Hill, Dudley West Midlands, DY5 1LX United Kingdom Telephone: +44 (0) 1384 842 211 Facsimile: +44 (0) 1384 843 355

Asia (HK)

16th - 17th Floors, Lu Plaza 2 Wing Yip Street, Kwun Tong Kowloon, Hong Kong Telephone: +852 2176 3333 Facsimile: +852 2176 3888

For global contact, visit:

www.powerconversion.com

For technical support, visit:

http://www.powerconversion. com/support/product/technical-support.php

While every precaution has been taken to ensure accuracy and completeness in this literature, Emerson Network Power assumes no responsibility, and disclaims all liability for damages resulting from use of this information or for any errors or omissions.

Printed in U.S.A. Issue SF3

Emerson Network Power.

The global leader in enabling business-critical continuity.

AC Power



- Inbound Power
- Integrated Cabinet Solutions
- Outside Plant
- Precision Cooling
- Site Monitoring and Services

EmersonNetworkPower. com

Emerson Network Power and the Emerson Network Power logo are trademarks and service marks of Emerson Electric Co. ©2008 Emerson Electric Co. Rev. 09.03.08 LDO03C 4 of 4